



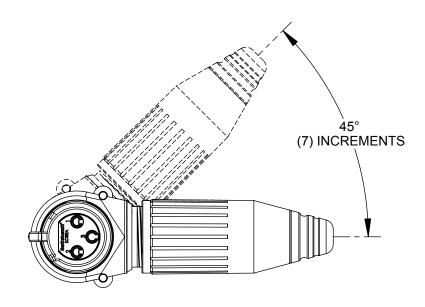






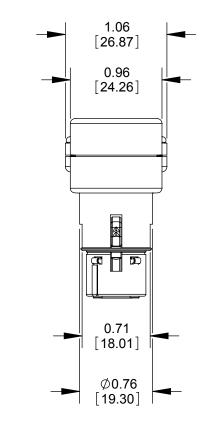
7 PIN

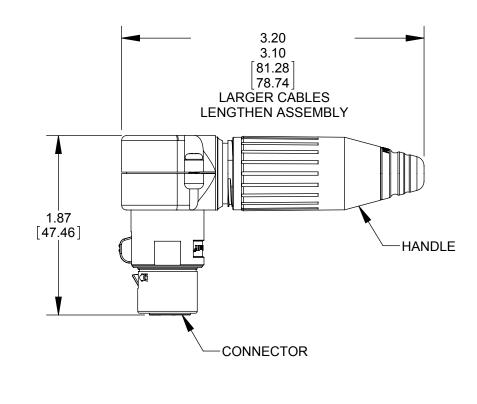
## CONTACT ARRANGEMENT (SHOWN ARE FRONT VIEWS OF FEMALE CONNECTORS)



## **R3FZ SHOWN**

PART NUMBER	C	ONTACTS	CONNECTOR	HANDLE		
PAINT NOWIDER	QTY	FINISH	CONNECTOR	HANDLE		
R3FZ	3	SILVER	NICKEL	NICKEL		
R3FBZ	3	SILVER	BLACK	BLACK		
R3FBAUZ	3	GOLD	BLACK	BLACK		
R4FZ	4	SILVER	NICKEL	NICKEL		
R4FBZ	4	SILVER	BLACK	BLACK		
R4FBAUZ	4	4 GOLD BLACK		BLACK		
R5FZ	5	SILVER	NICKEL	NICKEL		
R5FBZ	5	SILVER	BLACK	BLACK		
R5FBAUZ	5	GOLD	BLACK	BLACK		
R6FZ	6	SILVER	NICKEL	NICKEL		
R6FBZ	6	SILVER	BLACK	BLACK		
R6FBAUZ	6	GOLD	BLACK	BLACK		
R7FZ	7	SILVER	NICKEL	NICKEL		
R7FBZ	7	SILVER	BLACK	BLACK		
R7FBAUZ	7	GOLD	BLACK	BLACK		





## NOTE:

- 1. HANDLE AND CONNECTOR SHIPPED UNASSEMBLED.
- 2. MATERIALS:
  HANDLE, HOUSING, AND LATCH ZINC ALLOY (SEE TABLE FOR FINISH)
  INSULATOR AND FLEX RELIEF THERMOPLASTIC
  SOCKET CONTACTS COPPER ALLOY (SEE TABLE FOR FINISH)
  SCREWS STEEL, FINISH SAME AS CONNECTOR
- 3. THIS PRODUCT IS RoHS COMPLIANT.

**CUSTOMER DRAWING** 

_					_										
						STAR SYMBOL DENOTES CRITICAL DIMENSION		OPRIETARY IN NATURE, DEVELOPED AND MANUFACTURED FIDENTIAL BASIS FOR IDENTIFICATION PURPOSES ONLY.							
						UNLESS OTHERWISE SPECIFIED	SIZE	W	DTH MULT			LBS/M		TEMP	ER
						1. ALL DIMENSIONS IN INCHES	FINIOLI				MATERIA				
ļ						- TWO PLACE DECIMALS ±0.01 - THREE PLACE DECIMALS ±0.005	FINISH				MATERIAL				
						- INKEE PLACE DECIMALS ±0.005   - ANGLES +1°	SPEC No.				SPEC No.				
H						- ALL DIA. CONCENTRIC WITHIN 0.005 T.I.R.	FIRST U	ISED O	N SCALE						
	C	24636	2-19-04	RS	TJK		DATE DRAWN BY CHKD			1:1					
ı	В	24577	10-27-03	JL	BRH	2. FEATURES ON THE SAME CENTERLINE MUST BE ALIGNED WITHIN ±0.002			APVD	Swifeher			ئ <sup>ا</sup> لىاق		
- 1							0.44.00	DDII	BRH	BRH					
	Α	24446	8-12-03	JL	BRH	3. REMOVE ALL BURRS	3-11-03	BRH	8-12-03	8-12-03		SHEET	1	OF	1
İ	REV	ECO NUMBER	DATE	BY	APVD		NAME								REV
	REVISIONS					DO NOT SCALE DRAWING	FEMALE RIGHT ANGLE, RoHS			R_FZ_SERIES C				C	