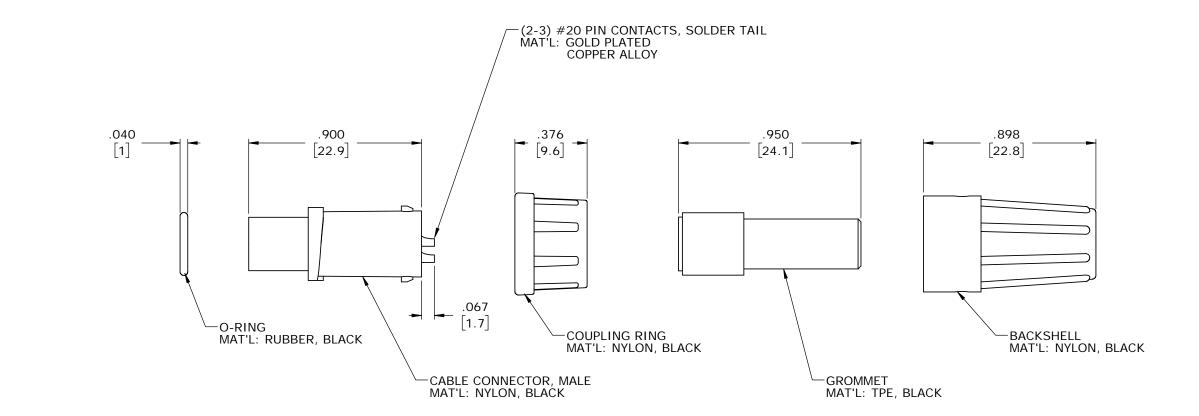
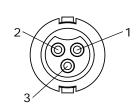
ASS'Y P/N	CONTACT QTY
16282-2PG-5XX	2
16282-3PG-5XX	3

ASS'Y P/N	GROMMET SIZE			
16282-XPG-518	CABLE O.D175185 [4.4-4.7]			
16282-XPG-521	CABLE O.D205215 [5.2-5.5]			
16282-XPG-522	CABLE O.D. 215- 225 [5.5-5.7]			

NOTES:

- ALL PARTS TO BE BULK PACKED CONTACTS ARE INSERTED INTO CONNECTOR. SEE DRAWING HPMCSTD FOR HOLE PATTERN ALL DIMENSIONS ARE REFERENCE EXCEPT THOSE
- WITH A TOLERANCE

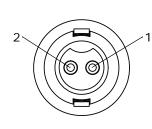




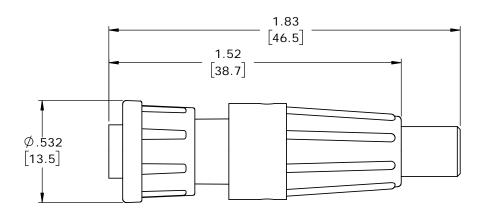
CUSTOMER PRINT

16282-XPG-5XX

FACE VIEW 16282-3PG-5XX



FACE VIEW 16282-2PG-5XX



ASSEMBLED VIEW FOR CUSTOMER REF. ONLY

CUSTOMER APPROVAL

THIS DOCUMENT CONTAINS CONFIDENTIAL INFORMATION PROPRIETARY TO CONXALL CORPORATION. ANY REPRODUCTION, DISCLOSURE, OR USE OF THIS DOCUMENT /INFORMATION IS EXPRESSLY PROHIBITED UNLESS AUTHORIZED IN WRITING BY CONXALL CORPORATION.

APPROVED BY: DATE:

ROHS COMPLIANT

Α	MA	05-01-18	DRAWING CREATED PER DOR 18-E149SL #8					
REV.	INIT.	DATE	DESCRIPTION					
ALL INFORMATION ILLUSTRATED IS THE PROPERTY OF "CONXALL CORPORATION." UNAUTHORIZED DUPLICATION OR DISTRIBUTION OF THIS DOCUMENT IS PROHIBITED.			ORIG. DRAWN BY: DATE: MA 05-01-18 CHECKED BY:			CONIGII		
ALL UNITS ARE IN FEET, INCHES, FRACTION OF INCHES AND DECIMALS.		APPROVED BY:			TITLE: CONNECTOR KIT (2-3) #20 PIN CONTACTS, SOLDER TAIL			
			SCALE NTS	size B	SHEET 1 OF 1	MICRO-CON-X customer: STANDARD PRODUCT		
= CRITICAL CHARACTERISTIC FLAG PER SPEC. XXXX		FILE: 16282-XP	G-5X	DIRECTORY: X SLW	PART NUMBER: 16282-XPG-5XX	REV A		

DIMENSIONS IN BRACKETS [] ARE IN MILLIMETERS