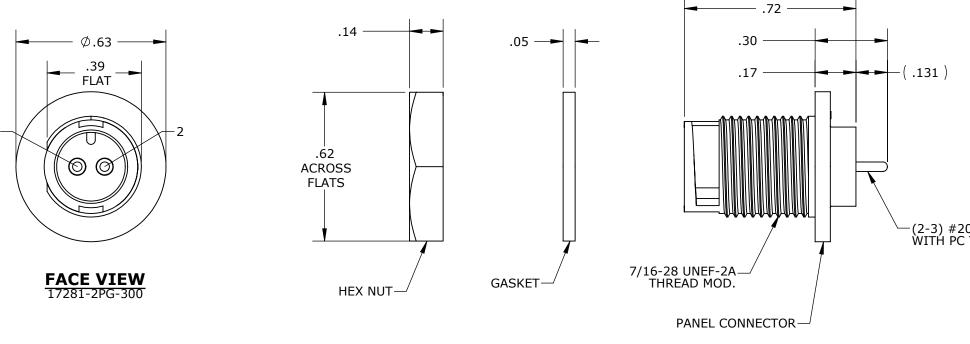
CUSTOMER PRINT

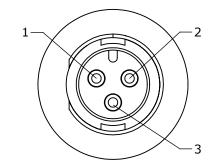
17281-XPG-300

PART NUMBER:

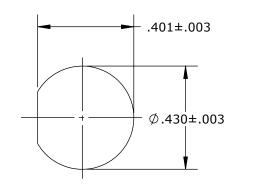
1

NOTES: 1. PARTS ARE BULK PACKED. 2. CONTACTS ARE INSERTED INTO PANEL CONNECTOR. 3. ALL DIMENSIONS ARE FOR REFERENCE ONLY UNLESS OTHERWISE SPECIFIED.





FACE VIEW 17281-3PG-300



RECOMMENDED PANEL CUT-OUT

				PART NO. NO. OF PINS
				17281-2PG-300 2
				17281-3PG-300 3
)				
r				
	2-			$\sqrt{-1}$
		$\wedge$		
		/	$\mathcal{H}$	
			((@	$(\emptyset)$
		\		
		$\backslash$		
#20 PIN CONTACT PC TAIL	S		$\searrow$	
FUTAIL				
			WIR	E VIEW
17281-2PG-300				
2				
$\land$				
		1	- Ma	
			(10	
		\		$\odot // /$
			$\times$	
	3-	_>	$\langle$	
WIRE VIEW				
17281-3PG-300				
A BZ 05-28-09	DRAWING CREATED PER DOR 09-E149SL			
REV. INIT. DATE	DESCRIPTION			
ALL INFORMATION ILLUSTRATED IS	ORIG. DRAWN BY: DATE:			
THE PROPERTY OF "CONXALL CORPORATION," UNAUTHORIZED DUPLICATION OF DISTRIBUTION OF THE PROPERTY OF "CONXALL" CHECKED BY:			CONEGII	
ALL UNITS ARE IN FEET, 601 E. WILDWOOD VILLA PARK, IL 60				601 E. WILDWOOD VILLA PARK, IL 60181
INCHES, FRACTION OF INCHES AND DECIMALS.	APPROVED BY:			TITLE: PANEL MOUNT ASSEMBLY
	SCALE	SIZE	SHEET	(2-3) #20 PIN CONTACTS, PC TAIL MICRO-CON-X
	NTS	B	1 OF 1	CUSTOMER: STANDARD PRODUCT
= CRITICAL CHARACTERISTIC FLAG PER SPEC. XXXX	FILE: 17281-XP	G-300	DIRECTORY: SLW	PART NUMBER: 17281-XPG-300