CUSTOMER PRINT

17982-XSG-300

A TOLERANCE.

1. ALL PARTS ARE TO BE BULK PACKED.
2. CONTACTS ARE ASSEMBLED INTO PANEL CONNECTOR.
3. SOLDER CUPS ARE TO BE FACING OUTWARD RADIALLY. CENTER CONTACT SHOULD BE FACING BETWEEN

POSITIONS 1 & 6. 4. ALL DIMENSIONS ARE REFERENCE EXCEPT THOSE WITH

ASS'Y P/N	CONTACT QTY.	KEY STYLE		
17982-5SG-300	5 - #26	A-KEY		
17982-6SG-300	6 - #26	B-KEY		
17982-7SG-300	7 - #26	A-KEY		

 \emptyset .625

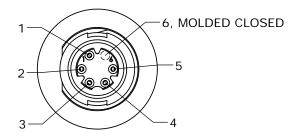
15.9

FLANGE

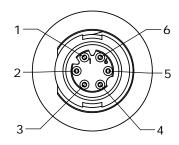
WIRE VIEW

SHOWN 17982-7SG-300

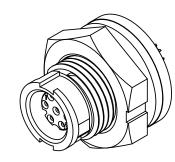
☐NUMBER OF CONTACTS

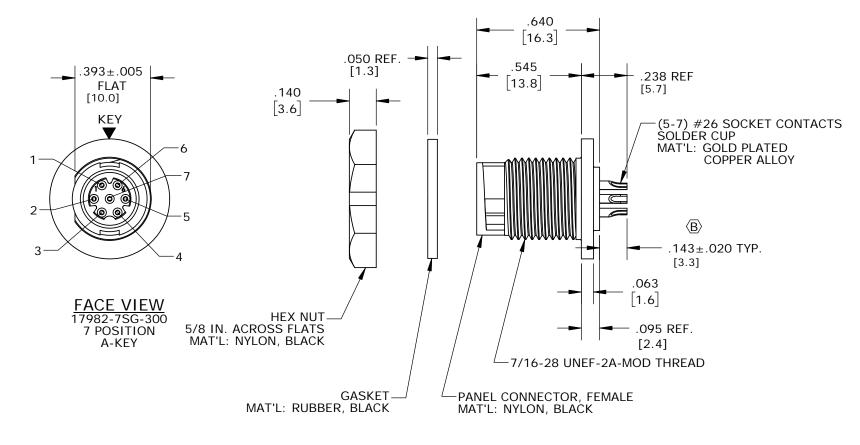


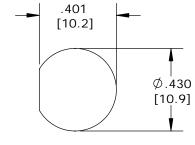
FACE VIEW 17982-5SG-300 5 POSITION A-KEY



FACE VIEW 17982-6SG-300 6 POSITION B-KEY







RECOMMENDED PANEL CUT-OUT TOLERANCE: ±.003

DIMENSIONS IN BRACKET [] ARE METRIC.

CUSTOMER APPROVAL

THIS DOCUMENT CONTAINS CONFIDENTIAL INFORMATION PROPRIETARY TO CONXALL CORPORATION. ANY REPRODUCTION, DISCLOSURE, OR USE OF THIS DOCUMENT /INFORMATION IS EXPRESSLY PROHIBITED UNLESS AUTHORIZED IN WRITING BY CONXALL CORPORATION.

APPROVED BY: _ DATE:

ROHS COMPLIANT

В	MA	10-27-17	CONTACT LOCATION DIM WAS .130 ±.010 PER ECR 9211 #1				
Α	AN	11-07-11	DRAWING CREATED PER DOR 11-E149SL				
REV.	INIT.	DATE	DESCRIPTION				
ALL INFORMATION ILLUSTRATED IS THE PROPERTY OF "CONXALL CORPORATION." UNAUTHORIZED DUPLICATION OR DISTRIBUTION OF THIS DOCUMENT IS PROHIBITED. ALL LINITS ARE IN FEFT.		ORIG. DRAWN BY: DATE: PAK 07/19/11 CHECKED BY:			601 E. WILDWOOD VILLA PARK, IL 60181		
INCHES, FRACTION OF INCHES AND DECIMALS. UNLESS OTHERWISE SPECIFIED TOLERANCES: 3 PLACE DECIMALS ±.010 ANGLES ±.1°		APPROVED BY: SCALE SIZE SHEET NTS B 1 OF 1		SHEET 1 OF 1	TITLE: PANEL CONNECTOR ASSEMBLY #26 SOCKET CONTACTS, SOLDER TAIL MICRO-CON-X, A-KEY & B-KEY CUSTOMER: STANDARD PRODUCT		
\triangleright	= CRITICAL	INS ±1/16 CHARACTERISTIC SPEC. XXXX	FILE: 17982-XS		DIRECTORY:	PART NUMBER: 17982-XSG-300	REV B