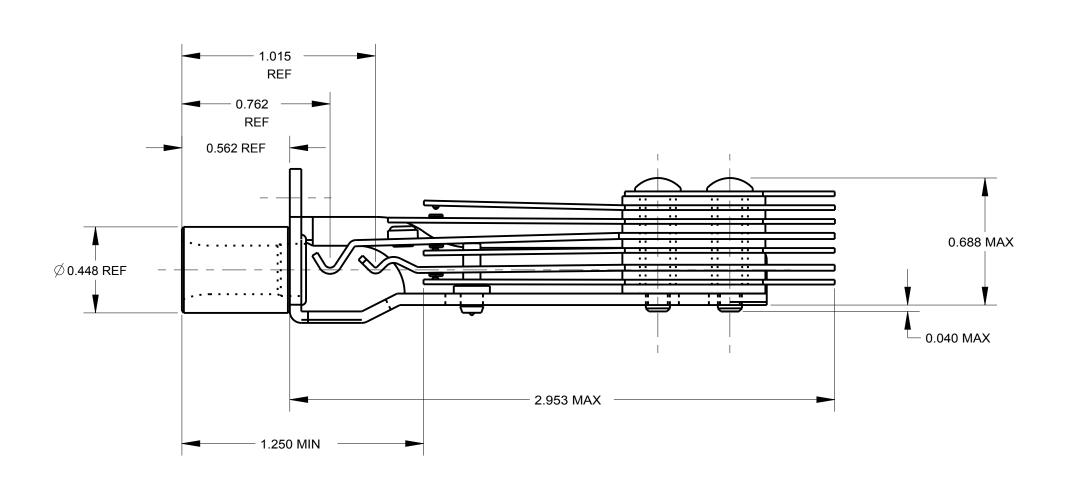
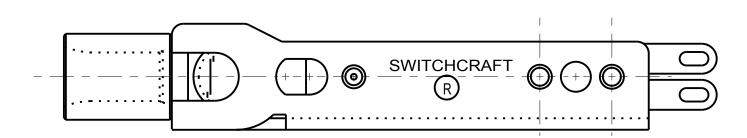
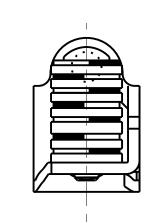


## NOTES:

- 1. MATES WITH PJ-051 PLUG.
- 2. MATERIALS:
  FRAME STEEL, NICKEL PLATED
  BUSHING BRASS, NICKEL PLATED
  SPRINGS NICKEL SILVER, SPRING TEMPERED
  CONTACTS WELDED CROSSBAR
  SPACERS PHENOLIC
  LIFTER & SPRING SUPPORT NYLON
  TERMINALS TIN DIPPED, LEAD FREE
  SCREWS STEEL, NICKEL OR ZINC PLATED
- 3. THIS PRODUCT IS ROHS COMPLIANT.







## CUSTOMER DRAWING

SHFFT	10F

													OHEET 10		
					STAR SYMBOL DENOTES CRITICAL DIMENSION, SEE S/C ENGINEERING STANDARD ES-0001		THIS DRAWING DESCRIBES A DESIGN CONSIDERED PROPRIE BY SWITCHCRAFT INC. AND IS RELEASED ON A CONFIDENTIA						. ,		TURED
					UNLESS OTHERWISE SPECIFIED	SIZ	E .	WIE	WIDTH MULT		MULT		LBS./M	TEMPER	
					1. ALL DIMENSIONS IN INCHES TWO PLACE DECIMAL ±01	FIN	IISH				•	MATERIAL	-		
					THREE PLACE DECIMAL ±005	SP	SPEC. NO.					SPEC. NO.			
-		<u> </u>		-	ANGLES ±0.5°	FIR	RST USED ON		SCALE						
					ALL DIA'S CONCENTRIC WITHIN .005 T.I.R.				1 = 0		500				
		1			2. REMOVE ALL BURRS	DA	TE DRAWN	BY	CHK'	'D	APP'D	1 74			7 R
					3. MAKE NO DIMENSIONAL ALLOWANCES FOR		5/13/14	TJK	TJK	<	TJK		المن الماليات	للالالك	JU
Α	27300	5/29/14	TJK	TJK	APPLIED FINISHES, I.E., PLATING, PAINTING, ETC.		5/13/14	IJK	5/13/1	4 ;	5/13/14				
ISSUE	CHANGE NO.	DATE	BY	APP'D	4. HOLES ON THE SAME CENTERLINE MUST BE ALIGNED WITHIN $\pm 002$	NAME						O. 4T0000			ISSUE
	REVISIONS				DO NOT SCALE DRAWING	TELEPHONE JACK, RoHS CIM					/IVI I 33	6CX	Α		