| | 8 | | 7 | | 6 | | 5 | \downarrow | 4 |
|-------------|---|--|------------------|--|---------------------|----------------------|--|--------------|-------------------|
| F | | | | | | | | | |
| Ε | | | | | | | | | |
| D (C | Ø 0.156 [3.97] REF 0.56 [14.3] | | | - 0.375 [9.53] REF - 0.28 [7.1] - ∅ 0.25 [6.4] | Ø0.4 [11.3 RI | 448 88] — — EF | 1.015 REF [25.78] 0.56 [14.3] | | |
| | | | - 0.86 [21.8] | [6.4] | | | - | | 2.953 I [75.07 |
| В — А | NOTES: 1. MATERIALS: FRAME - STEEL, NICKE BUSHING - BRASS, NIC SPRINGS - NICKEL SIL CONTACTS - WELDED SPACERS - PHENOLIC LIFTERS - NYLON TERMINALS - HOT TIN SCREWS - STEEL, NIC | CKEL PLATED VER - SPRING TEM CROSS BAR PALL/ DIPPED, LEAD FRE | ADIUM | | | | | | |

2. MATES WITH M642/4-1 OR M642/4-2.

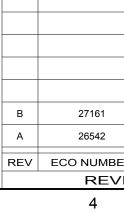
8

3. THIS PRODUCT IS RoHS COMPLIANT.

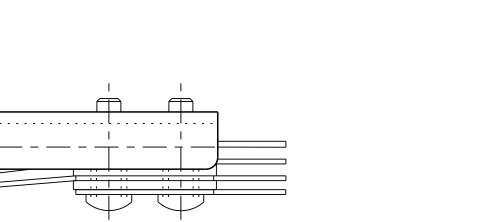
7

5

6

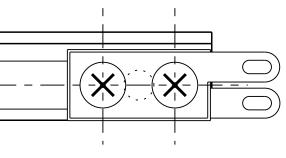


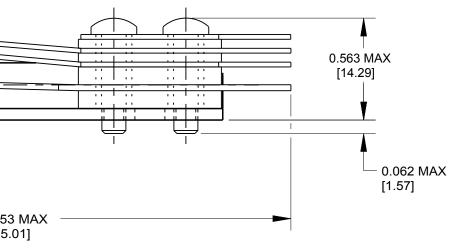
4

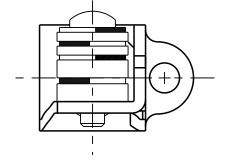


3

2







1

F

Е

D

 \Leftrightarrow

С

В

 $\overline{}$ $\frac{\mathsf{CHCRAFT}}{\mathsf{R}} \oplus \bigoplus \bigoplus \bigoplus$ \square

| | | | | | | | | | | | USTON | /IER | DRA | WING | |
|---------|----------|----|------|---|---------------------|----|---------------|------|-----------------|--|-------|------|------|------------------|----|
| | | | | STAR SYMBOL DENOTES CRITICAL DIMENSION | | | | | | ROPRIETARY IN NATURE, DEVELOPED AND MANUFACTURED IFIDENTIAL BASIS FOR IDENTIFICATION PURPOSES ONLY. | | | | | |
| | | | | UNLESS OTHERWISE SPECIFIED | SIZE | W | IDTH | MULT | | | LBS/M | | TEMP | ER | |
| | | | | 1. ALL DIMENSIONS IN INCHES -TWO PLACE DECIMALS ±0.01 | FINISH | | | | | MATERIAL | | | | | 1. |
| | | | | -THREE PLACE DECIMALS ± 0.005 | SPEC No. | | | | | SPEC No. | | | | | A |
| | | | | -ALL DIA. CONCENTRIC WITHIN 0.005 T.I.R. | FIRST USED ON SCALE | | | | | | | | | | |
| | 05-30-13 | PC | тјк | 2. FEATURES ON THE SAME CENTERLINE MUST BE ALIGNED WITHIN ±0.002 | DATE DRAWN | BY | СНКД | | | SU | IJŢĿĿ | HOR | BL | aft [®] | |
| | 5-6-10 | то | тјк | 3. REMOVE ALL BURRS | 19-May-10 | ТО | TJK 5-6-10 | | JK 6-10 | | SHEET | 1 | OF | 1 | |
| BER | DATE | BY | APVD | | NAME | | | | | PART No. | | | | REV | |
| VISIONS | | | | DO NOT SCALE DRAWING | TELEPHONE JACK | | | | <u>MT333X</u> E | | | B | J | | |
| | | | | Pro/Engineer CAD File | C | 2 | | | | | | 1 | | | |

CUSTOMER DRAWING